

Analytical Review Q2 2022 Results Next-Gen Digital Evolution



Disclaimer

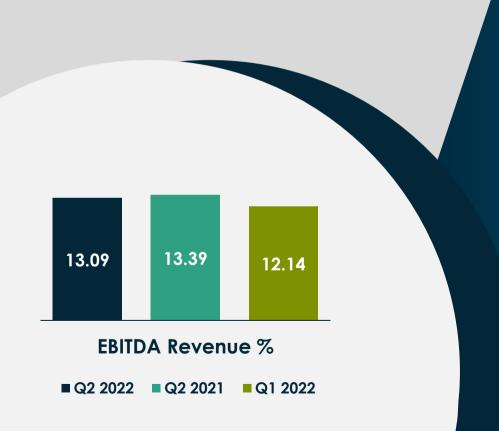
"Investors are cautioned that this presentation contains forward looking statements that involve risks and uncertainties. The Company undertakes no obligation publicly to update or revise any forward-looking statements, whether because of new information, future events, or otherwise. Actual results, performance, or achievements could differ from those expressed or implied in such forward-looking statements."





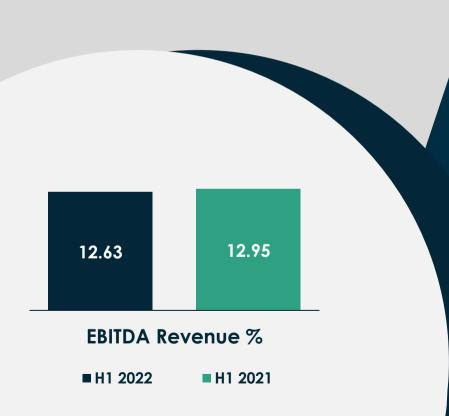


Key Highlights Q2 2022



```
Revenue
               ₹ 374.98 Cr (US$ 48.74 Mn)
               +ve 9.29%
QoQ
               +ve 37.07%
YoY
EBITDA
               ₹ 49.07 Cr (US$ 6.38 Mn)
Net Profit
                        ₹ 31.82 Cr (US$ 4.14 Mn)
 Earnings Per Share
 Key Wins
                        10
Share Holder Funds ₹ 452.36 Cr (US$ 57.28 Mn)
Net Cash Balance
                        ₹ 217.73 Cr (US$ 27.57 Mn)
```

Key Highlights H1 2022



Revenue ₹ 718.09 Cr (us\$ 94.43 Mn)

YoY +ve 37.77%

EBITDA ₹ 90.73 Cr (US\$ 11.93 Mn)

Net Profit ₹ 61.51 Cr (US\$ 8.09 Mn)

 Jun 30, 2022
 Dec 31, 2021

 Receivable
 ₹ 232.60 Cr
 ₹ 177.98 Cr

 Unbilled
 ₹ 64.18 Cr
 ₹ 52.86 Cr

 Day Sales
 58 Days
 52 Days

Outstanding

Key Highlights (Continues...)

Revenue growth backed by strong demand environment for digital and technology services

Margins were impacted by high attrition and salary hikes

Utilization was modest to overcome the hiring and attrition challenges



On-boarded 170+ technical associates during H1 2022 to support strong sales funnel

Serving 47 million dollar plus customers as against 33 a year ago

Focused efforts to improve margins in H2 2022.

Financial Performance – Contribution Analysis – Q2 2022

Particulars	Q2 2022		Q2 2021		Q1 2022	
	₹ in Mn	US\$ in Mn	₹ in Mn	US\$ in Mn	₹ in Mn	US\$ in Mn
Revenues	3,749.78	48.74	2,735.67	37.14	3,431.09	45.69
Cost of revenues	2,424.90	31.51	1,762.56	23.92	2,293.56	30.54
Gross margin	1,324.88	17.23	973.11	13.22	1,137.53	15.15
	35.33%		35.57%		33.15%	
SG&A Expenses	834.14	10.85	606.67	8.24	720.98	9.60
	22.24%		22.18%		21.01%	
EBITDA	490.74	6.38	366.44	4.98	416.55	5.55
	13.09%		13.39%		12,14%	
Depreciation and amortization	82.30	1.06	63.31	0.86	82.38	1.10
EBIT	408.44	5.32	303.13	4.12	334.17	4.45
Interest expense	(10.29)	(0.13)	(10.80)	(0.15)	(11,17)	(0.15)
Other income (net)	(5.55)	(0.08)	248.90	3.39	51.41	0.68
Income before income tax	392.60	5.11	541.23	7.36	374.41	4.98
Income tax provision	74.40	0.97	79.59	1.08	77.51	1.03
Net earnings	318.20	4.14	461.64	6.28	296.90	3.95

Revenue and Gross Margin Analysis Q2 2022

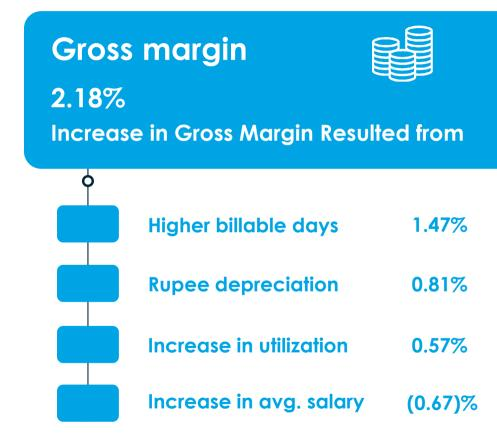


Revenues

9.29%

Increase in Revenue Resulted from

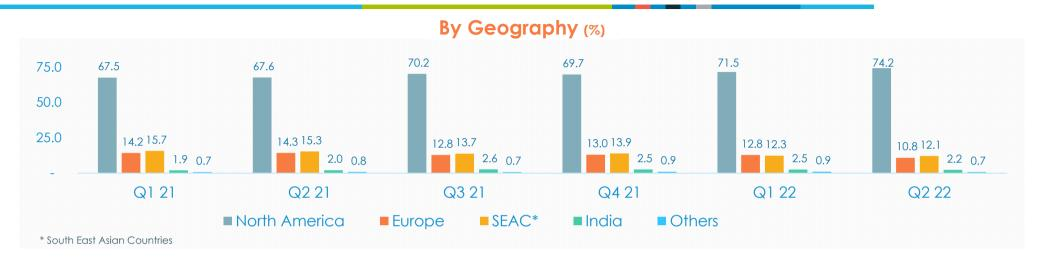
		P
Volume gains	4.84%	
Higher billable days	2.42%	
Rupee depreciation	1.89%	
Impact of rate increase	0.14%	



Big Picture – Revenue & EBITDA %age – Quarter wise



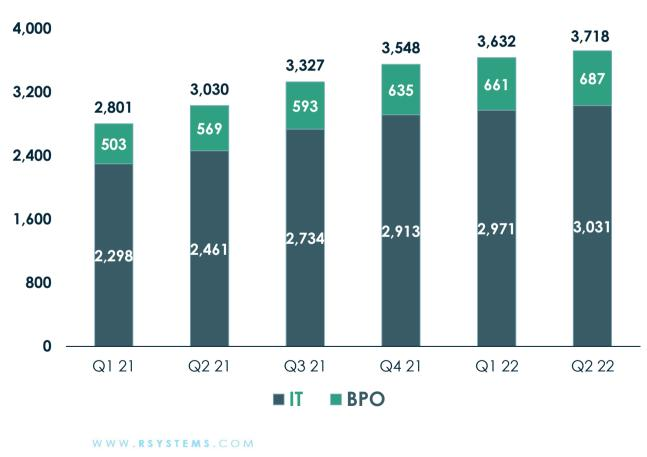
Quarterly Revenue Breakdown



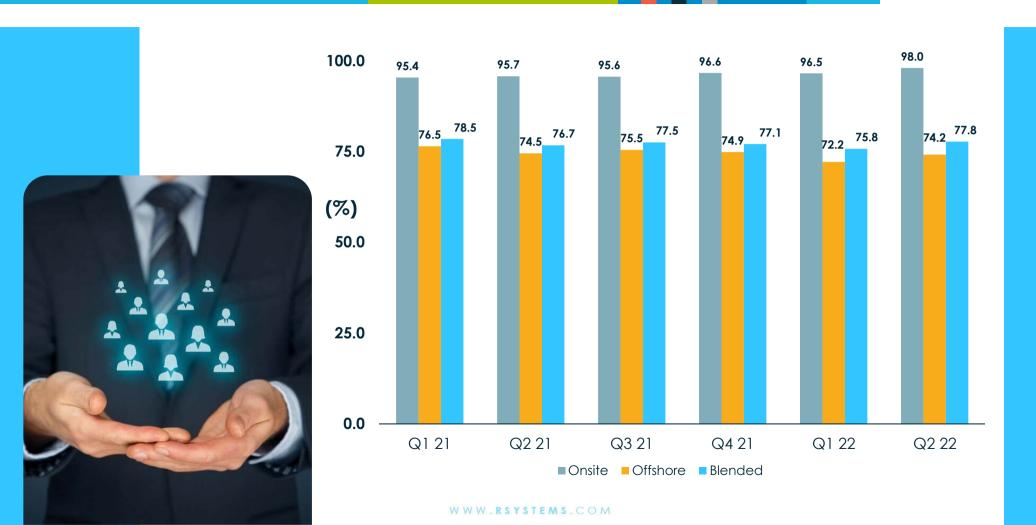


Billable Associates





Utilization %



Summing Up and Looking Ahead

- Robust revenue growth during H1 2022
- Pressure on margins amid high attrition and salary hikes
- Confident of margin expansion in H2 2022 through better pricing, pyramid rationalization and improved utilization
- Continue to invest in people and newer technologies, to deliver Next-Gen digital Evolution

Continued Focus for 2022

- Partnering with customers in navigating successful digital transformations
- Ensuring safe and reliable operations for all stakeholders
- Expand margins by efficient operations and revenue growth
- Strong Balance Sheet for future growth



Thank You

Nand Sardana

Chief Financial Officer

Tel # 0120 - 4303506

Email: <u>nand.sardana@rsystems.com</u>

Kumar Gaurav

AVP Finance & Accounts

Tel # 0120 - 4082650

Email: <u>kumar.gaurav@rsystems.com</u>

Bhasker Dubey

Company Secretary & Compliance Officer

Tel # 0120 - 4303566

Email: bhasker.dubey@rsystems.com

Worldwide Headquarter

R Systems International Ltd. C - 40, Sector - 59, Noida 201307 (UP), India P: (+91) 120-430-3500 F: (+91) 120-258-7123

USA Corporate Office

R Systems Inc. 5000 Windplay Drive, El Dorado Hills, CA 95762 P: (+1) 916-939-9696 (+1) 800-355-5159 F: (+1) 916-939-9697